

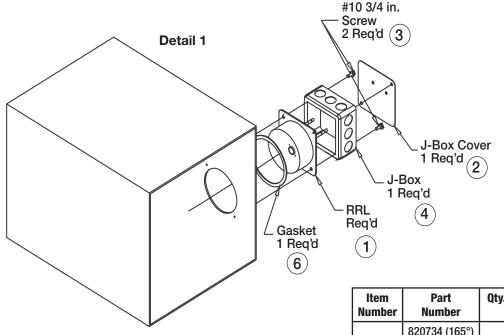
Document 459840 RRL (Resettable/Reusable Link) on Combination Fire Smoke Dampers FSD, SSFSD, SEFSD, and IMO series

Installation, Operation and Maintenance Manual

Please read and save these instructions for future reference. Read carefully before attempting to assemble, install, operate or maintain the product described. Protect yourself and others by observing all safety information. Failure to comply with these instructions will result in voiding of the product warranty and may result in personal injury and/or property damage.

Steps to install a RRL in a Combination Fire Smoke Damper

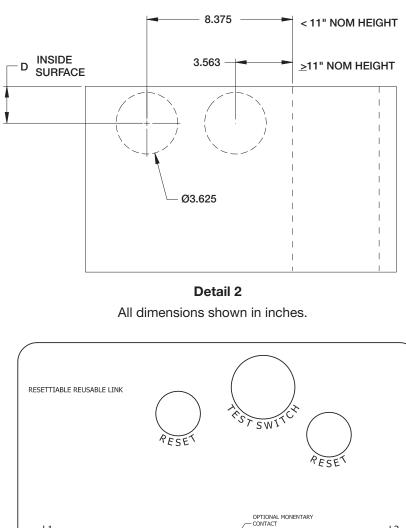
- 1. Use a hole saw to drill a 3⁵/₈ in. (92mm) diameter hole in sleeve (**see Detail 2**). See chart on page 2 for location of hole.
- 2. Insert RRL unit through the hole in a sleeve (round end inside).
- 3. Place 4 x 4 in. (102mm x 102mm) J-box over the flange of the RRL unit and align holes.
- 4. Mount control box to sleeve/sideplate with #10-16 x ¾ in. (19mm) screw or equivalent (see Detail 1).
- 5. Complete wiring and install J-box cover.

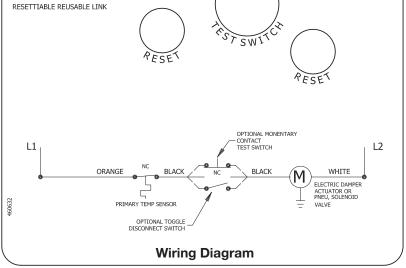


ltem Number	Part Number	Qty.	Description
1	820734 (165°) 821278 (212°) 824671 (250°) 824672 (350°)	1	RRL Switch Box
2	658593	1	4 in. x 4 in. Cover Plate
3	415926*	2	TCS, SHWH, #10-16x.75 Screws
4	380864	1	4 in. x 4 in. Handy Box
5	460632	1	Label
6	370119	1	EPDM Gasket

* Can also use equivalent #10 nut and bolt combination such as 415416 (STH #10-32x.5) and 415385 (Hex nut #10-32).

Nominal Section	3V Style	Steel Airfoil
Height	(D)	Style (D)
6-7	2.625	2.625
8	3.125	3.125
9	3.625	3.625
10-11*	2.625	3.625
12-13*	2.625	4.125
14-15*	3.125	4.625
16*	3.625	5.125
17*	4.125	5.625
18	13.125	13.125
19	14.125	14.125
20	14.625	14.625
21	15.625	15.625
22	16.625	16.625
23	17.125	17.125
24	18.125	18.125
25	19.625	19.625
26	20.625	20.625
27, 39, 40, 41	21.625	21.625
28, 42	22.125	22.125
29, 43, 57	23.125	23.125
30, 44, 58	24.125	24.125
31, 45, 55, 56, 59	25.125	25.125
32	26.625	26.625
33, 47	27.625	27.625
34, 46	28.625	28.625
35, 49	29.125	29.125
36, 48	30.625	30.625
37, 51	31.125	31.125
38, 50, 52	32.125	32.125
53	23.625	23.625
54	24.625	24.625
60	4.125	4.125







Our Commitment

As a result of our commitment to continuous improvement, Greenheck reserves the right to change specifications without notice.

Product warranties can be found online at Greenheck.com, either on the specific product page or in the literature section of the website at Greenheck.com/Resources/Library/Literature.



Phone: 715.359.6171 • Fax: 715.355.2399 • Parts : 800.355.5354 • E-mail: gfcinfo@greenheck.com • Website: www.greenheck.com